

# United States Department of Agriculture National Agricultural Statistics Service



# **Crop Progress and Condition**

USDA, NASS, Virginia Field Office Herman Ellison, State Statistician 601 W Broadway, Rm 645 Louisville, KY 40202 (502) 907-3250

Homepage: <a href="http://www.nass.usda.gov/va">http://www.nass.usda.gov/va</a>

In Cooperation with:
U.S. Dept. of Commerce - NOAA
Virginia Tech
Virginia State University
Virginia Cooperative Extension Service
Virginia Department of Agriculture and Consumer Services

Released: June 24, 2024 Issue: 16-24

<u>Agricultural News:</u> Days suitable for fieldwork were 6.8. Weather conditions were hot and dry. Average high temperatures were in the 90s. Crops are being impacted and pastures are brown. There are abnormally dry and moderate drought conditions in the State. Farming activities for the week included harvesting barley and winter wheat.

SOIL MOISTURE for week ending 6/23/24

	Very Short	Short	Adequate	Surplus
	%	%	%	%
Topsoil	37	45	18	-
Subsoil	24	47	29	-

<sup>-</sup> Represents zero.

#### **TOPSOIL MOISTURE for week ending 6/23/24**



### CROP CONDITIONS for week ending 6/23/24

Crop	Very Poor	Poor	Fair	Good	Excellent
	%	%	%	%	%
Corn	7	30	43	20	-
Cotton	-	-	25	75	-
Hay, Alfalfa	1	13	31	53	2
Hay, Other	1	14	41	43	1
Pasture	2	19	36	43	-
Peanuts	-	-	10	79	11
Soybeans	1	5	40	53	1
Winter Wheat	4	7	27	61	1

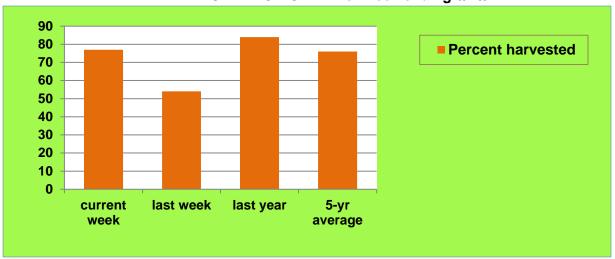
<sup>-</sup> Represents zero.

#### CROP PROGRESS for week ending 6/23/24

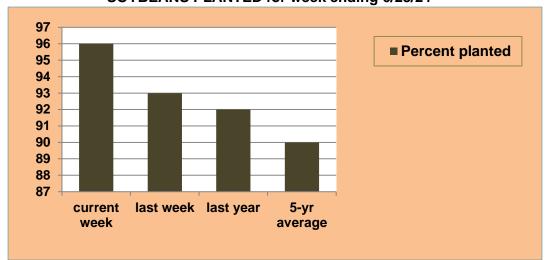
Crop Stage	This Week	Last Week	Last Year	5-Yr Avg
	%	%	%	%
Barley harvested for grain	77	54	84	76
Corn emerged	96	93	-	-
Corn silking	11	-	7	10
Cotton squaring	38	23	32	31
Cotton setting bolls	3	-	-	3
Peanuts pegging	20	10	11	12
Soybeans planted	96	93	92	90
Soybeans emerged	82	75	78	80
Soybeans blooming	4	-	1	2
Tobacco, Burley transplanted	97	94	96	-
Winter Wheat harvested for grain	56	33	45	51

- Represents zero or data not available.

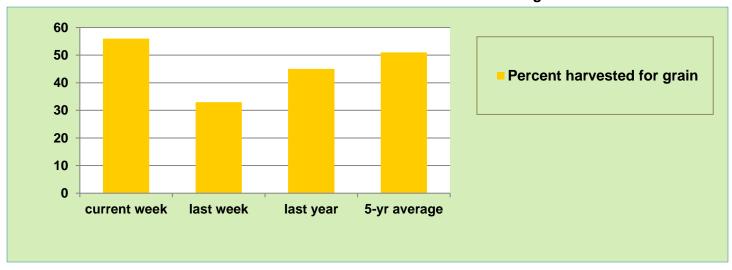
#### BARLEY HARVESTED FOR GRAIN for week ending 6/23/24



## SOYBEANS PLANTED for week ending 6/23/24



#### WINTER WHEAT HARVESTED FOR GRAIN for week ending 6/23/24



Weather Summary- For the week ending June 23, 2024

	Temperature			Precipitation					
City	Avg. high	Avg. low	Avg. mean	Avg. dep. from normal *	Last Week	Since June 1	June 1 dep. from normal *	Jan. 1, 2024 to date	Jan. 1, 2024 dep. from normal *
Lynchburg	93.1	65.6	79.4	+6.1	0.00	0.04	-2.9	18.05	-2.5
Norfolk	90.7	71.7	81.2	+3.2	0.00	0.78	-2.6	24.01	+3.5
Richmond	93.6	69.7	81.6	+5.2	0.14	0.68	-2.9	25.38	+4.8
Roanoke	92.1	69.3	80.7	+5.7	1.80	2.48	-1.1	17.67	-3.3
Wash/Dulles	94.0	70.4	82.2	+8.3	0.00	0.28	-3.0	17.58	-3.0

<sup>\*</sup>Normals value based on 1991-2020 normals data. Source: NOAA Southeast Regional Climate Center <a href="https://www.sercc.com/">https://www.sercc.com/</a>.