

United States Department of Agriculture National Agricultural Statistics Service



Iowa Ag News - Cattle on Feed

 $\begin{array}{l} \text{Upper Midwest Regional Office} \cdot 210 \text{ Walnut Street Ste } 833 \cdot \text{Des Moines IA } 50309 \cdot (515) \ 776\text{-}3400 \cdot (800) \ 772\text{-}0825 \\ \text{fax (855) } 271\text{-}9802 \ \cdot \text{www.nass.usda.gov/ia} \end{array}$

Cooperating with the Iowa Department of Agriculture and Land Stewardship

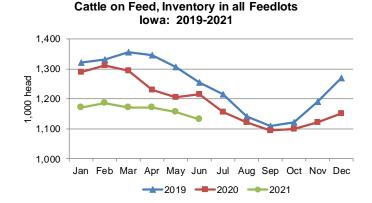
June 25, 2021 Media Contact: Greg Thessen

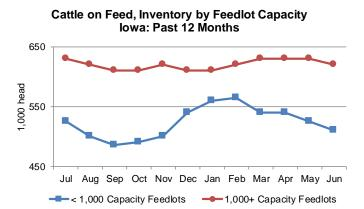
Cattle and calves on feed for the slaughter market in Iowa feedlots with a capacity of 1,000 or more head totaled 620,000 head on June 1, 2021, according to the latest USDA, National Agricultural Statistics Service – *Cattle on Feed* report. This was down 2% from May and down 3% from June 1, 2020. Iowa feedlots with a capacity of less than 1,000 head had 510,000 head on feed, down 3% from last month and down 11% from last year. Cattle and calves on feed for the slaughter market in all Iowa feedlots totaled 1,130,000 head, down 2% from last month and down 7% from last year.

Placements of cattle and calves in Iowa feedlots with a capacity of 1,000 or more head during May totaled 67,000 head, down 34% from April and down 11% from last year. Feedlots with a capacity of less than 1,000 head placed 49,000 head, down 12% from April but up 17% from last year. Placements for all feedlots in Iowa totaled 116,000 head, down 26% from April and down 1% from last year.

Marketings of fed cattle from Iowa feedlots with a capacity of 1,000 or more head during May totaled 74,000 head, down 24% from April but up 42% from last year. Feedlots with a capacity of less than 1,000 head marketed 61,000 head, down 10% from April but up 27% from last year. Marketings for all feedlots in Iowa were 135,000 head, down 19% from April but up 35% from last year. **Other disappearance** from all feedlots in Iowa totaled 6,000 head.

Note: This report is a combination of estimates from the USDA *Cattle on Feed* survey for Iowa feedlots with a capacity of 1,000 or more head and the Iowa Department of Agriculture and Land Stewardship-funded *Cattle on Feed* survey for Iowa feedlots with a capacity of less than 1,000 head.





All Cattle on Feed - Iowa

7th Gattio Girl God Towa										
Item	Feedlots 1,000+ capacity	Feedlots less than 1,000 capacity	All feedlots							
	(1,000 head)	(1,000 head)	(1,000 head)							
Cattle on feed ¹ , May 1, 2021	630 67 74	525 49 61	1,155 116 135							
Cattle on feed, June 1, 2021	620	510	1,130							

¹ Cattle and calves on feed are steers and heifers being fed a ration of grain, silage, hay and/or protein supplement for slaughter market that are expected to produce a carcass that will grade select or better. It excludes cattle being "backgrounded only" for later sale as feeders or later placement in another feedlot.

² Includes death loss, movement from feedlots to pasture, and shipments to other feedlots for further feeding.

Cattle on Feed, Placements, Marketings, and Other Disappearance by Month, 1,000+ Capacity Feedlots – Selected States and United States: 2020-2021

State	Cattle on feed ¹ June 1		Placements during May		Marketings during May		Other disappearance ² during May					
	2020	2021	'21 as % of '20	2020	2021	'21 as % of '20	2020	2021	'21 as % of '20	2020	2021	'21 as % of '20
	(1,000 head)	(1,000 head)	(percent)	(1,000 head)	(1,000 head)	(percent)	(1,000 head)	(1,000 head)	(percent)	(1,000 head)	(1,000 head)	(percent)
Arizona	271	279	103	23	26	113	16	21	131	1	1	100
California	545	545	100	76	70	92	54	63	117	7	7	100
Colorado	1,010	1,080	107	215	190	88	145	140	97	10	10	100
Idaho	280	290	104	36	31	86	35	35	100	1	1	100
lowa	640	620	97	75	67	89	52	74	142	3	3	100
Kansas	2,430	2,520	104	495	505	102	375	445	119	10	10	100
Minnesota	130	105	81	11	11	100	10	15	150	1	1	100
Nebraska	2,410	2,440	101	410	390	95	355	465	131	15	15	100
Oklahoma	315	275	87	65	57	88	44	56	127	1	1	100
South Dakota	200	220	110	33	31	94	34	42	124	4	4	100
Texas	2,930	2,850	97	565	470	83	315	430	137	10	10	100
Washington	230	200	87	16	26	163	30	25	83	1	1	100
Other States	280	275	98	32	37	116	50	59	118	2	3	150
United States	11,671	11,699	100	2,052	1,911	93	1,515	1,870	123	66	67	102

¹ Cattle on feed are steers and heifers being fed a ration of grain, silage, hay and/or protein supplement for slaughter market that are expected to produce a carcass that will grade select or better. It excludes cattle being "backgrounded only" for later sale as feeders or later placement in another feedlot.

UNITED STATES CATTLE ON FEED

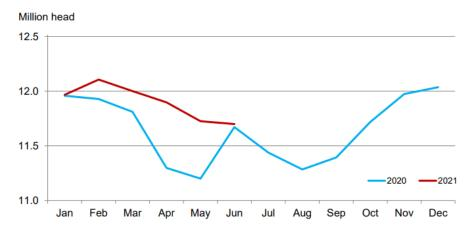
Cattle and calves on feed for the slaughter market in the United States for feedlots with capacity of 1,000 or more head totaled 11.7 million head on June 1, 2021. The inventory was slightly above June 1, 2020. This is the second highest June 1 inventory since the series began in 1996.

Placements in feedlots during May totaled 1.91 million head, 7% below 2020. Net placements were 1.84 million head. During May, placements of cattle and calves weighing less than 600 pounds were 355,000 head, 600-699 pounds were 255,000 head, 700-799 pounds were 470,000 head, 800-899 pounds were 501,000 head, 900-999 pounds were 235,000 head, and 1,000 pounds and greater were 95,000 head.

Marketings of fed cattle during May totaled 1.87 million head, 23% above 2020.

Other disappearance totaled 67,000 head during May, 2% above 2020.

Cattle on Feed Inventory on 1,000+ Capacity Feedlots – United States



The complete report can be found under **Publications** on the USDA NASS website at www.nass.usda.gov.

² Includes death loss, movement from feedlots to pasture, and shipments to other feedlots for further feeding.