

Crop Progress and Condition



NATIONAL AGRICULTURAL STATISTICS SERVICE

United States Department of Agriculture • Washington, DC 20250 Northwest Regional Field Office • Olympia, WA 98507 Ag Statistics Hotline: 1-800-727-9540 • www.nass.usda.gov

Released: July 29, 2024 Week Ending: July 28, 2024

In Cooperation with...

- University of Idaho Extension
- · Idaho State Department of Agriculture
- Oregon State University Extension Service
- · Oregon Department of Agriculture
- Washington State University Extension
- Washington State Department of Agriculture
- USDA, Farm Service Agency
- USDA, Natural Resources Conservation Service

Regional Contacts

Phone: 1-800-435-5883 Email: nassrfonwr@usda.gov

- Washington Dennis Koong, Regional Director
- Idaho Ben Johnson, State Statistician
- Oregon Dave Losh, State Statistician
- Alaska Andrew Brosier, State Statistician

Hot Weather Persistent in Idaho

There were 6.8 days suitable for fieldwork in Idaho, down from 6.9 days the previous week. Most of Idaho experienced hotter than average temperatures for this time of year. Jerome and Twin Falls Counties reported some thunderstorms that brought scattered showers. Winter cereal grain harvest also ramped up. Early potatoes matured, and vines began to die. Some potato fields were rolled in preparation for harvest. Wildfires in Latah and Nez Perce Counties disrupted regular farm activities. In some places, fire lines were dug in farm fields.

Wheat Harvest Made Progress in Oregon

There were 6.9 days suitable for fieldwork in Oregon, unchanged from the previous week. Columbia, Multnomah, and Washington Counties reported cooler weather with positive crop conditions. Irrigation and timely harvests were key this week as mostly dry conditions persisted. Berry crops had a generally good year, except for some blackberry varieties, which were impacted by the ongoing heat. Marion County experienced some cranberry loss caused by the recent heat. Clatsop and Tillamook Counties welcomed precipitation over the weekend, and field activities were in full swing, which included irrigation, manure application, mowing, and field maintenance. Clackamas County reported continued dry conditions. Irrigated crops experienced growth, and crops that lacked irrigation were stunted. Hood River, Gilliam, Sherman, Wasco, and Wheeler Counties reported continued heat with more windy conditions, which exacerbated wildfires in the area. Baker County also reported continued excessive heat coupled with the presence of multiple wildfires. In Umatilla County, the spring canola harvest progressed, and the heat drove many crops to maturity. Malheur County rangeland fires continued. The slightly cooler weather gave crops a break from the excessive heat in prior weeks. Onions matured, and necks softened. Alfalfa third cuttings were underway, and wheat harvest continued. Lake County also reported a small quantity of precipitation as smokey conditions brought on by surrounding wildfires were prevalent.

Temperatures Cool, but Still Dry in Washington

There were 7.0 days suitable for fieldwork in Washington, unchanged from the previous week. Western Washington was dry and most of their first cutting of hay had been completed. In Clark County, moisture was leaving fast, and crops were beginning to dry out. Central Washington had moderate weather, and the district had a large fire. Northeast Washington continued to see hot weather taking a toll on crops and pastureland. Winter wheat harvest started this week, and some ranchers complained about pasture conditions. East central and southeast Washington saw heat and dry weather conditions. Wheat harvest continued.

Soil Moisture Condition — Idaho, Oregon, and Washington: Week Ending 07/28/24

Item and State	Very short	Short	Adequate	Surplus
	(percent)	(percent)	(percent)	(percent)
Topsoil moisture Idaho Oregon Washington	13	46	41	-
	24	47	28	1
	23	55	22	-
Subsoil moisture Idaho Oregon Washington	4	47	48	1
	26	43	31	-
	18	59	23	-

⁻ Represents zero.

Pasture, Range, and Crop Condition — Idaho, Oregon, and Washington: Week Ending 07/28/24

Crop and State	Very poor	Poor	Fair	Good	Excellent
	(percent)	(percent)	(percent)	(percent)	(percent)
Pasture and range					
Idaho	3	12	33	33	19
Oregon	30	19	19	26	6
Washington	1	58	31	10	-
Winter wheat					
ldaho	_	6	19	64	l 11
Oregon	3	8	29	39	21
Washington	3	5	34	51	7
Spring wheat					
	1	7	29	59	4
Idaho					I
Oregon	5	17	32	35	11
Washington	2	8	58	30	2
Barley					
Idaho	-	3	17	74	6
Oregon	4	16	29	33	18
Washington	2	6	61	30	1
Oats					
Idaho	_	2	34	61	3
Oregon	5	12	32	35	16
Potatoes					
	1	2	15	76	6
Idaho	1 3				
Oregon	3	4	33	34	26
Washington	-	5	10	75	10
Corn					
Idaho	-	1	12	72	15
Oregon	1	8	34	36	21
Washington	-	5	24	63	8
Dry edible beans					
Ídaho	_	3	20	77	_
Washington	2	11	32	52	3
Onions					
Idaho	_	_	10	79	11
Oregon	3	8	32	36	21
Washington	-	8	13	79	-
Sugarbooto					
Sugarbeets					
Idaho	-	-	14	80	6
Oregon	-	-	40	40	20
Dry edible peas					
Idaho	-	13	68	19	-
Oregon	4	4	25	38	29
Washington	-	2	28	70	-
-					

⁻ Represents zero.

Crop Progress — Idaho: Week Ending 07/28/24

	Percent completed				
Crop and activity	This week	Last week	Last year	5 Year average	
Spring wheat headed	96	91	99	98	
Spring wheat harvested		-	2	3	
Winter wheat harvested	14	7	18	17	
Barley headed	95	88	99	98	
Barley harvested	-	-	2	4	
Oats headed	96	89	97	(NA)	
Oats harvested	-	-	2	5	
Dry edible peas harvested	6	-	16	11	
Alfalfa hay 2nd cutting	73	52	68	69	
Alfalfa hay 3rd cutting	16	8	3	8	

⁻ Represents zero. (NA) Not available.

Crop Progress — Oregon: Week Ending 07/28/24

Crop and activity	Percent completed				
	This week	Last week	Last year	5 Year average	
Spring wheat harvested Winter wheat harvested Barley harvested Oats harvested Potatoes harvested Dry edible peas harvested Onions harvested Alfalfa hay 2nd cutting	24 55 17 9 2 42 1 92	6 35 6 4 1 12 (NA) 88	36 65 28 7 2 59 (NA)	16 48 17 12 7 62 (NA) 80	
Alfalfa hay 3rd cutting	24	17	15	12	

(NA) Not available.

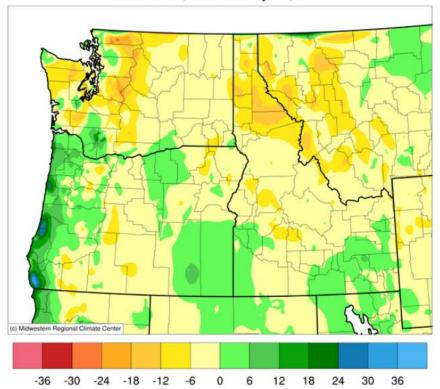
Crop Progress — Washington: Week Ending 07/28/24

	Percent completed				
Crop and activity	This week	Last week	Last year	5 Year average	
Spring wheat harvested	5	1	10	9	
Winter wheat harvested	32	10	31	28	
Barley harvested	5	1	10	10	
Potatoes harvested	7	6	2	6	
Dry edible peas harvested	17	10	9	26	
Onions harvested	5	(NA)	(NA)	(NA)	
Alfalfa hay 2nd cutting	79	` 69	` 7 8	` 83́	
Alfalfa hay 3rd cutting	15	5	17	14	

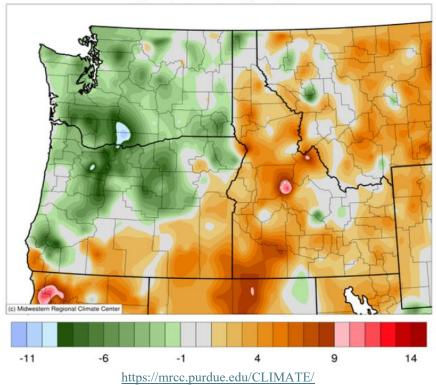
(NA) Not available.

Accumulated Precipitation (in): Departure from 1991-2020 Normals


October 01, 2023 to July 28, 2024



Average Temperature (°F): Departure from 1991-2020 Normals
July 22, 2024 to July 28, 2024







Access to NASS Reports

For your convenience, you may access NASS reports and products the following ways:

- All reports are available electronically, at no cost, on the NASS web site http://www.nass.usda.gov
- ➤ Both national and state specific reports are available via a free e-mail subscription. To set-up this free subscription, visit http://www.nass.usda.gov. Hover over the "Publications" drop down. Under "Receive reports by Email" section in the lower right corner, select the report(s) you would like to receive.

For more information on NASS surveys and reports, call the NASS Agricultural Statistics Hotline at (800) 727-9540, 7:30 a.m. to 4:00 p.m. ET, or e-mail: nass@usda.gov