## Florida's Rank Among States, 2023

#### Rank

16	Farm Numbers 44,400	Farms
23	Cash Receipts\$8.88	Billion
29	Land in farms 9,700,000	acres
31	Average Farm size218	acres

#### Citrus 1

2	Oranges	15,800,000	boxes
3	Grapefruit	1,810,000	boxes
2	Tangerines & Tangelos	480,000	boxes

<sup>&</sup>lt;sup>1</sup> Crop year 2020-2021.

## **Crops**

1	Sugarcane for sugar & seed	18.187.000	tons
1	Watermelon		
1	Cucumbers	4,279,700	cwt.
2	Tomatoes	8,952,100	cwt.
2	Strawberries	2,951,200	cwt.
2	Avocados (55 lbs. per bushel) .	387,000	bu.
2	Snap Beans	2,027,200	cwt.
3	Cabbage	1,884,300	cwt.
4	Peanuts	252,300	tons
4	Sweet Corn	5,640,000	cwt.
36	Hay, All	992,000	tons

## **Livestock and Livestock Products**

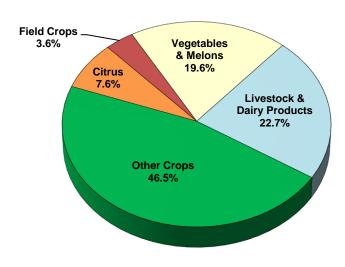
6	Honey Production	4,704,000	lbs.
9	Beef Cows <sup>1</sup>	862,000	head
12	All Cows <sup>1</sup>	960,000	head
17	Calf Crop	760,000	head
18	Total Cattle and Calves 1.	1,560,000	head
19	Broilers Produced	62,900,000	birds
22	Milk production	1,950,000,000	lbs.
20	Milk Cows 1	98,000	head

<sup>&</sup>lt;sup>1</sup> Inventory on hand January 1, 2024.

# FLORIDA AGRICULTURE CASH RECEIPTS, 2022

Data as of February 7, 2024

\$8.88 Billion total



<sup>\*</sup> For details go to www.nass.usda.gov/fl and select Annual Statistical Bulletin.

## U.S. Department of Agriculture National Agricultural Statistics Service

## Contact:

Mark Hudson, State Statistician Southern Region, Florida Field Office 851 Trafalgar Ct., Suite 310E Maitland, Florida 32751 407-648-6013 nassrfosor@usda.gov www.nass.usda.gov/fl

The U.S. Department of Agriculture (USDA) prohibits discrimination in all its programs and activities on the basis of race color, national origin gender, religion, age, disability, political beliefs, sexual orientation, and marital or family status. (Not all prohibited bases apply to all programs.) Persons with disabilities who require alternative means for communication of program information (such as Braille, large print, audiotape) should contact USDA's TARGET Center at (202) 720-2600 (voice and TDD).

To file a complaint of discrimination, write to USDA, Director, Office of Civil Rights, Room 326-W, Whitten Building, 14th and Independence Avenue, SW, Washington, DC 20250-9410 or call (202) 720-5964 (voice and TDD). USDA is an equal opportunity provider and employer.

# Florida Ag. Statistics





"Fact Finders for Agriculture"



August 2024

## Get the Facts!

### **Internet - State**

All published **Florida** reports are available to view or download free at:

## www.nass.usda.gov/fl

#### E-mail - State

To subscribe and receive state reports free of charge, located on the left side of the state home page under "I Want To" click on "Subscribe to FL reports".

## **Internet - National**

All U.S. reports published by NASS are available at: www.nass.usda.gov

## E-mail - National

To subscribe and receive national reports free of charge, go to.


"http://usda.mannlib.cornell.edu/MannUsda /aboutEmailService.do"

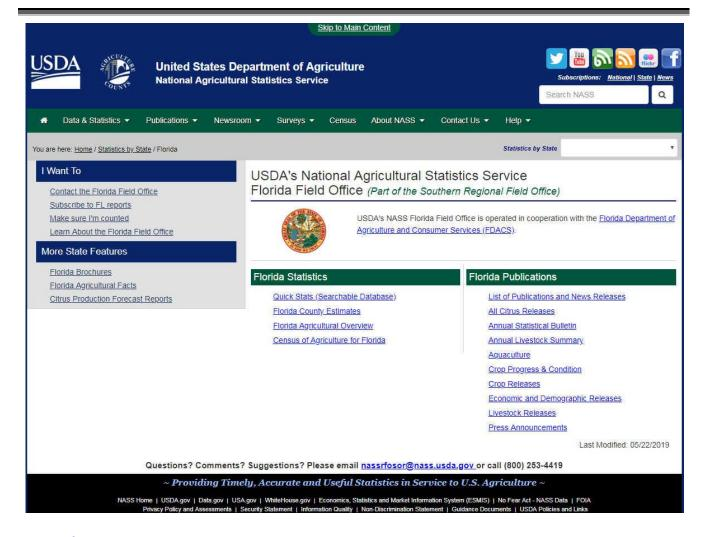
## **Hard Copy**

All U.S. reports are available in hard copy. For information on national publications call:

#### 1-800-999-6779

Some national statistics are available on computer CD.





## Release Dates

Annual Crop Production - January
Bee and Honey - March
Broilers - Weekly
Cash Receipts - October
Cattle - January
Citrus - Monthly Forecasts October, December, January through July
County Estimates: Cotton, Peanuts, Sugarcane, Cattle & Citrus
Crop Progress & Condition - Weekly
Farm Labor - May and November
Prospective Plantings - April