

United States Department of Agriculture National Agricultural Statistics Service

Arkansas Chickens and Eggs

Released: October 21, 2024



Delta Region - Arkansas Field Office

10800 Financial Centre Parkway, Suite 110, Little Rock, Arkansas 72211 (501) 228-9926 · (855) 270-2705 FAX · www.nass.usda.gov

Cooperating with the Arkansas Department of Agriculture

This report contains the results from the **Monthly Chicken and Egg Report**. These data are also posted on our web site at https://www.nass.usda.gov/ar and in a more detailed report at https://www.nass.usda.gov. Thanks to all who responded to this survey.

September Egg Production Up 2 Percent from Last Year

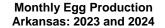
Egg production in Arkansas totaled 324 million eggs during September 2024, down 3 percent from the previous month but up 2 percent from September 2023. The number of layers during September 2024 averaged 15.5 million, down slightly from the previous month but up 3 percent from this time last year. Egg production per 100 layers averaged 2,095 eggs, down 3 percent from the previous month and down 1 percent from a year ago.

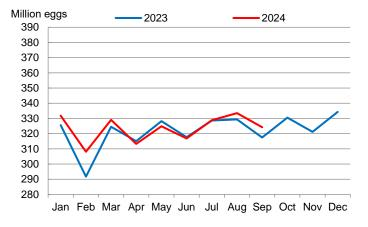
United States egg production totaled 8.92 billion during September 2024, down 2 percent from last year. The average number of layers during September 2024 totaled 375 million, down 3 percent from last year. September egg production per 100 layers was 2,381 eggs, up 1 percent from September 2023.

Broiler-Type Chicks Hatched Up 6 Percent

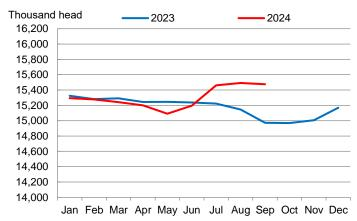
Broiler-type chicks hatched in Arkansas during September 2024 totaled 86.4 million, up 6 percent from September 2023.

Broiler-type chicks hatched in United States during September 2024 totaled 840 million, up 3 percent from September 2023.





Average Layers During the Month Arkansas: 2023 and 2024



Layers on Hand and Eggs Produced - Arkansas, Surrounding States, and United States: During September 2023 and 2024

| State | All layers | | Eggs per 100 for all layers | | Total egg production | | Total egg production by dozen | |
|---------------|--|--|--|--|---|---|--|---|
| | 2023 | 2024 | 2023 | 2024 | 2023 | 2024 | 2023 | 2024 |
| | (1,000 layers) | (1,000 layers) | (eggs) | (eggs) | (million eggs) | million eggs) | (1,000 dozen eggs) | (1,000 dozen eggs) |
| Alabama | 11,567 14,972 5,435 13,816 2,316 23,009 | 10,381 15,475 5,667 13,552 2,463 21,550 | 1,846 2,121 2,098 2,438 1,921 2,354 | 1,881 2,095 2,167 2,448 2,119 2,284 | 213.5 317.5 114.0 336.9 44.5 541.6 | 195.3 324.2 122.8 331.7 52.2 492.3 | 17,791.7 26,458.4 9,500.0 28,075.0 3,708.4 45,133.3 | 16,275.0 27,016.7 10,233.3 27,641.7 4,350.0 41,025.0 |
| United States | 384,814 | 374,705 | 2,369 | 2,381 | 9,117.9 | 8,919.9 | 759,825.2 | 743,324.5 |

Broiler-Type Chicks Hatched - Arkansas, Surrounding States, and United States: September 2023 and 2024

| | During September | | | | | |
|--|---|---|--|--|--|--|
| State | 2023 | 2024 | Percent of previous year | | | |
| | (1,000 chicks) | (1,000 chicks) | (percent) | | | |
| Alabama Arkansas Louisiana Mississippi Missouri Oklahoma Texas | 117,739 81,381 11,344 58,333 30,440 23,153 62,684 | 120,183 86,421 12,346 60,150 30,869 20,912 66,283 | 102 106 109 103 101 90 106 | | | |
| United States | 816,558 | 839,751 | 103 | | | |