

#### **United States Department of Agriculture National Agricultural Statistics Service**

### **Arkansas Crop Production**





Delta Region - Arkansas Field Office

10800 Financial Centre Parkway, Suite 110, Little Rock, Arkansas 72211 (501) 228-9926 · (855) 270-2705 FAX · www.nass.usda.gov Cooperating with the Arkansas Department of Agriculture

This report contains the results from the 2024 September Ag Yield and Objective Yield surveys. These data are also posted on our web site at https://www.nass.usda.gov/ar and in a more detailed report at https://www.nass.usda.gov. Thanks to all who responded to these surveys, and to the cotton and soybean producers who allowed objective measurements to be taken in their fields.

**Corn Yield and Production Unchanged from August Cotton Yield and Production Unchanged from August** Rice Yield and Production Unchanged from August Soybean Yield and Production Down from August

Arkansas corn for grain production is forecast at 90.2 million bushels, unchanged from August 1 forecast but down 41 percent from 2023. Based on conditions as of September 1, yield is expected to average 186 bushels per acre, unchanged from last month but up 3 bushels from last year. Harvested acreage for grain is estimated at 485,000 acres, down 345,000 acres from 2023.

**Upland cotton** production is forecast at 1.65 million bales, unchanged from the August 1 forecast but 288,000 bales above last year. Based on conditions as of September 1, yield is expected to average 1,238 pounds per harvested acre, unchanged from last month but down 57 pounds from 2023. Harvested acreage is estimated at 640,000 acres, up 135,000 acres from 2023.

Peanut production is forecast at 233 million pounds, unchanged from the August 1 forecast but up 18 percent from a year ago. Based on conditions as of September 1, yield is expected to average 5,300 pounds per acre, unchanged from last month but down 500 pounds from 2023. Harvested acreage is estimated at 44,000 acres, up 10,000 acres from 2023.

All rice production for the state is forecast at 109 million hundredweight, unchanged from the August 1 forecast but up 2 percent from last year's production of 107 million hundredweight. Based on conditions as of September 1, the all rice yield for 2024 is forecast at 7,600 pounds per acre, unchanged from last month but up 50 pounds from last year. Producers expect to harvest 1.43 million acres of rice, up 14,000 acres from 2023.

Soybean production in 2024 is forecast at 166 million bushels, down 4 percent from the August 1 forecast but up 4 percent from last year. Based on conditions as of September 1, yield is expected to average 55 bushels per acre, down 2 bushels from last month but up 1 bushel from last year. Harvested acreage estimated at 3.02 million acres, up 70,000 acres from 2023.

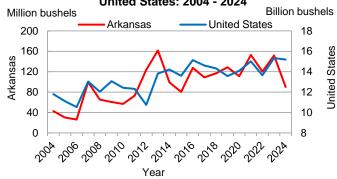
#### Area Harvested, Yield, and Production - Arkansas and United States: 2023 and Forecasted September 1, 2024

Crop	Unit	Area harvested		Yield			Production	
		2023	2024	2023	2024		2023	2024
					August 1	September 1	2023	2024
Arkansas		(1,000 acres)	(1,000 acres)	(per acre)	(per acre)	(per acre)	(1,000 units)	(1,000 units)
Corn, for grain	bushels	830.0	485.0	183.0	186.0	186.0	151,890	90,210
Cotton, upland	1	505.0	640.0	1,295.0	1,238.0	1,238.0	1,362	1,650
Peanuts	pounds	34.0	44.0	5,800.0	5,300.0	5,300.0	197,200	233,200
Rice, all	2	1,417.0	1,431.0	7,550.0	7,600.0	7,600.0	106,968	108,756
Soybeans, for beans	bushels	2,950.0	3,020.0	54.0	57.0	55.0	159,300	166,100
United States		(1,000 acres)	(1,000 acres)	(per acre)	(per acre)	(per acre)	(1,000 units)	(1,000 units)
Corn, for grain	bushels	86,513.0	82,710.0	177.3	183.1	183.6	15,341,595	15,185,510
Cotton, upland	1	6,301.8	8,442.6	895.0	828.0	794.0	11,750	13,965
Peanuts	pounds	1,574.0	1,749.0	3,742.0	3,890.0	3,836.0	5,890,020	6,709,800
Rice, all	2	2,854.0	2,896.0	7,649.0	7,623.0	7,588.0	218,291	219,749
Soybeans, for beans	bushels	82,356.0	86,271.0	50.6	53.2	53.2	4,164,677	4,585,889

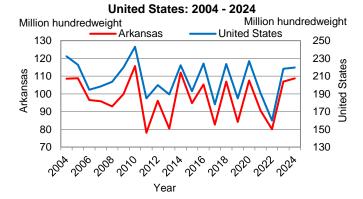


<sup>&</sup>lt;sup>1</sup> Cotton yield in pounds per acre, production in 480 pound bales. <sup>2</sup> Rice yield in pounds per acre, production in hundredweight (cwt).

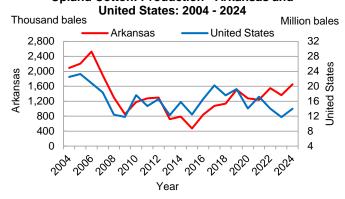
# Corn: Production - Arkansas and United States: 2004 - 2024



## All Rice: Production - Arkansas and



### Upland Cotton: Production - Arkansas and



# Soybean: Production - Arkansas and United States: 2004 - 2024

