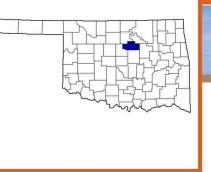
SCENSUS of Race/Ethnicity/Gender Profile



Payne County, Oklahoma Farms with American Indian or Alaska Native Producers^a

Total and Per Farm Overview, 2022

	Farms with American Indian/Alaska Native Producers	All Farms
Number of farms	124	1,349
Land in farms (acres)	27,506	256,381
Average size of farm (acres)	222	190
Total	(\$)	(\$)
Market value of products sold	2,235,000	41,327,000
Government payments	(D)	1,851,000
Farm-related income	151,000	2,233,000
Total farm production expenses	4,487,000	59,042,000
Net cash farm income	(D)	-13,632,000
Per farm average	(\$)	(\$)
Market value of products sold	18,024	30,635
Government payments ^c	(D)	9,844
Farm-related income $^{\circ}$	6,279	7,699
Total farm production expenses	36,189	43,767
Net cash farm income	(D)	-10,105



Share of Sales by Type (%)

Crops	10
Livestock, poultry, and products	90

Land in Farms by Use (%) $^{\rm b}$

21
65
D)
D)

Land Use Practices (% of farms)

No till	15
Reduced till	6
Intensive till	2
Cover crop	5

Farms by Value of Sales	6		Farms by Size		
	Number	Percent ^b		Number	Percent ^b
Less than \$2,500	49	40	1 to 9 acres	14	11
\$2,500 to \$4,999	18	15	10 to 49 acres	44	35
\$5,000 to \$9,999	18	15	50 to 179 acres	36	29
\$10,000 to \$24,999	23	19	180 to 499 acres	21	17
\$25,000 to \$49,999	5	4	500 to 999 acres	4	3
\$50,000 to \$99,999	8	6	1,000 + acres	5	4
\$100,000 or more	3	2			
Total	124	100	Total	124	100



United States Department of Agriculture National Agricultural Statistics Service

www.nass.usda.gov/AgCensus

Scensusor Race/Ethnicity/Gender Profile

Market Value of Agricultural Products SoldTotalTotal Producers d147Sales (\$1,000)No. of FarmsSales (\$1,000)No. of FarmsSexTotal2,235124SexCrops22225SexGrains, oilseeds, dry beans, dry peas(D)25Othor and cottonseed4AgeCotton and cottonseedFruits, tree nuts, berries343Nursery, greenhouse, floriculture, sodCultivated Christmas trees, short rotationwoody cropsCultivated Christmas trees, short rotationPoultry and eggs222323Cattle and calves1,846651Mik from cowsHorses, poines, mules, burros, donkeys378AquacultureHorses, poines, mules, burros, donkeys378AquacultureHorses, poines, mules, burros, donkeys378AquacultureHorses, poines, mules, burros, donkeys378AquacultureHorses, poines, mules, burros, donkeys378AquacultureHorse and animal products(D)7Other characteristicsHorse and animal products- </th
Total2,235124Sex Male85 MaleCrops22225Female62Grains, oilseeds, dry beans, dry peas(D)27TobaccoAgeCotton and cottonseed4geStruits, tree nuts, berries343Nursery, greenhouse, floriculture, sodCultivated Christmas trees, short rotationWoody cropsCher crops and hay17119Livestock, poultry, and products2,01383Poultry and eggs2223Milk from cowsHogs and pigs(D)2Sheep, goats, wool, mohair, milk9610Horses, ponies, mules, burros, donkeys378AquacultureCottor carbonWith military service14
Total2,235124Male85Crops222255Female62Grains, oilseeds, dry beans, dry peas(D)2-AgeTobacco4ge85Cotton and cottonseed35 - 6482Grains, potatoes, sweet potatoes(D)165 and older58Fruits, tree nuts, berries343373Nursery, greenhouse, floriculture, sodFarming47Other crops and hay17119Other100Livestock, poultry, and products2,01383Pays worked off farm None40Cattle and calves1,846651 to 19945Milk from cows200 +62Hogs and pigs(D)22100100Horses, ponies, mules, burros, donkeys378Aquaculture0Horses, ponies, mules, burros, donkeys10010Hispanic/Latino/Spanish1414
Crops22225Female62Grains, oilseeds, dry beans, dry peas(D)2-AgeTobacco<35
Crops22225Grains, oilseeds, dry beans, dry peas(D)2TobaccoCotton and cottonseedVegetables, melons, potatoes, sweet potatoes(D)1Fruits, tree nuts, berries343Nursery, greenhouse, floriculture, sodCultivated Christmas trees, short rotationwoody cropsCultivated Christmas trees, short rotation-Woody cropsCultivated Christmas trees, short rotation-Woody cropsCultivated Same2,013Roultry and eggs22Cattle and calves1,846Gast and pigs-Cultivated Same-Poultry and eggs-Cattle and calves1,846Grain pigs-Chores, ponies, mules, burros, donkeys37Aquaculture-Chree characteristics-Hispanic/Latino/Spanish-With military service14
TobaccoAgeCotton and cottonseed<35
Cotton and cottonseed7-7-7-711
Vegetables, melons, potatoes, sweet potatoes(D)135 - 6482Fruits, tree nuts, berries343Nursery, greenhouse, floriculture, sodCultivated Christmas trees, short rotationwoody cropsOther crops and hay17119Days worked off farmPoultry and eggs22Cattle and calves1,846Milk from cowsHogs and pigs(D)2Sheep, goats, wool, mohair, milk96Horses, ponies, mules, burros, donkeys37AquacultureCother characteristics-Hispanic/Latino/Spanish-With military service14
Vegetables, metons, polatoes, sweet polatoes(D)165 and older58Fruits, tree nuts, berries34365 and older58Nursery, greenhouse, floriculture, sodPrimary occupationCultivated Christmas trees, short rotationFarming47Other crops and hay17119Other100100Livestock, poultry, and products2,01383Days worked off farmPoultry and eggs2223None40Cattle and calves1,84665101 to 19945Milk from cows200 +62Hogs and pigs(D)220-64Horses, ponies, mules, burros, donkeys378AquacultureAquacultureWith military service14
Fruits, tree nuts, berries34365 and older58Nursery, greenhouse, floriculture, sodCultivated Christmas trees, short rotationwoody cropsOther crops and hay17119Livestock, poultry, and products2,01383Poultry and eggs2223Cattle and calves1,846Milk from cowsHogs and pigs(D)2Sheep, goats, wool, mohair, milk96Horses, ponies, mules, burros, donkeys37AquacultureCattle and calves37Milk from cows-Cattle and pigs10Chorses, ponies, mules, burros, donkeys37AquacultureCother characteristics-Hispanic/Latino/Spanish-With military service14
Nursery, greenhouse, floriculture, sodCultivated Christmas trees, short rotationwoody cropsOther crops and hay17119Livestock, poultry, and products2,013Poultry and eggs22Cattle and calves1,846Milk from cowsHogs and pigs(D)Sheep, goats, wool, mohair, milk96Horses, ponies, mules, burros, donkeys37Aquaculture
Cultivated Christmas trees, short rotation woody cropsPrimary occupation Farming47Other crops and hay17119Other100Livestock, poultry, and products2,01383Days worked off farm None40Cattle and calves1,846651 to 19945Milk from cows200 +62Hogs and pigs(D)220100Sheep, goats, wool, mohair, milk96100ther characteristicsHorses, ponies, mules, burros, donkeys3780ther characteristicsAquaculture1Mith military service1
woody cropsFarming47Other crops and hay17119Other100Livestock, poultry, and products2,01383Days worked off farm None40Poultry and eggs2223100100Cattle and calves1,846651 to 19945Milk from cows200 +62Hogs and pigs(D)220+62Sheep, goats, wool, mohair, milk96100-Horses, ponies, mules, burros, donkeys378Other characteristics Hispanic/Latino/Spanish-Aquaculture100
Other crops and hay17119Other100Livestock, poultry, and products2,01383Days worked off farmPoultry and eggs2223Days worked off farm40Cattle and calves1,846651 to 19945Milk from cows200 +62Hogs and pigs(D)2200 +62Sheep, goats, wool, mohair, milk961000Horses, ponies, mules, burros, donkeys378Other characteristicsAquacultureWith military service14
Livestock, poultry, and products2,01383Poultry and eggs2223Cattle and calves1,84665Milk from cowsHogs and pigs(D)2Sheep, goats, wool, mohair, milk9610Horses, ponies, mules, burros, donkeys378AquacultureWith military service14
Poultry and eggs2223Days worked off farm None40Cattle and calves1,846651 to 19945Milk from cows200 +62Hogs and pigs(D)22062Sheep, goats, wool, mohair, milk96100Horses, ponies, mules, burros, donkeys3780ther characteristicsAquacultureWith military service14
Poultry and eggs2223Days worked off farm None40Cattle and calves1,846651 to 19945Milk from cows200 +62Hogs and pigs(D)22062Sheep, goats, wool, mohair, milk96100Horses, ponies, mules, burros, donkeys3780ther characteristicsAquacultureWith military service14
Cattle and calves1,84665None40Cattle and calves1,846651 to 19945Milk from cows200 +62Hogs and pigs(D)2200 +62Sheep, goats, wool, mohair, milk96100Horses, ponies, mules, burros, donkeys378Other characteristicsAquacultureWith military service14
Milk from cows200 +62Hogs and pigs(D)2Sheep, goats, wool, mohair, milk9610Horses, ponies, mules, burros, donkeys378Other characteristicsAquacultureWith military service14
Hogs and pigs(D)2Sheep, goats, wool, mohair, milk9610Horses, ponies, mules, burros, donkeys378AquacultureWith military service14
Sheep, goats, wool, mohair, milk9610Horses, ponies, mules, burros, donkeys378AquacultureWith military service14
Horses, ponies, mules, burros, donkeys378Other characteristicsAquacultureWith military service14
Aquaculture With military service 14
Other animals and animal products (D) / New and beginning farmers 50
Average age (years) 56.7
Top Crops in Acres • Percent of farms that:
Forage (hay/haylage), all 2,884
Wheat for grain, all (D) Have mented (A
Land in berries 2 decode 1 Qwinod land in forms forms 118
Blackberries and dewberries 2
Vegetables harvested, all (D) Farm
organically Rented or leased land farms 33
in farms acres 10,829
Livestock Inventory (Dec 31, 2022)
Broilers and other Consumers O Tenure
meat-type chickens (D)
Cattle and calves 4,052 Full Owners farms 91
Goats 760 Hire 12 acres 10,966 Hogs and pigs 85 farm labor
Hogs and pigs 85 farm labor 207 Part Owners farms 27
Horses and ponies207Part Ownersfarms27Layers546acres16,162
Pullets 150
Sheep and lambs 80 Are latinity 100 Tenants farms 6
Turkeys - farms IVV forland acres 378

See <u>2022 Census of Agriculture</u>, U.S. Summary and State Data, for complete footnotes, explanations, definitions, commodity descriptions, and methodology.

^a This race alone or in combination with other races. ^b May not add to 100% due to rounding. ^c Average per farm receiving. ^d Data collected for a maximum of four producers per farm. ^e Crop commodity names may be shortened; see full names at <u>www.nass.usda.gov/go/cropnames.pdf</u>. ^f Position below the line does not indicate rank. (D) Withheld to avoid disclosing data for individual operations. (NA) Not available. (Z) Less than half of the unit shown. (-) Represents zero.



Data not available at this geographic level for farms with Asian Producers. ^a This race alone or in combination with other races.



Data not available at this geographic level for farms with Black or African American Producers. ^a This race alone or in combination with other races.



Data not available at this geographic level for farms with Native Hawaiian or Other Pacific Islander Producers. ^a This race alone or in combination with other races.

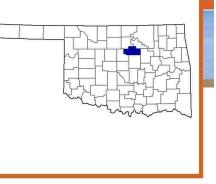
Secensus of Race/Ethnicity/Gender Profile



Payne County, Oklahoma Farms with White Producers^a

Total and Per Farm Overview, 2022

	Farms with White Producers	All Farms
Number of farms	1,315	1,349
Land in farms (acres)	245,871	256,381
Average size of farm (acres)	187	190
Total	(\$)	(\$)
Market value of products sold	40,486,000	41,327,000
Government payments	1,812,000	1,851,000
Farm-related income	2,176,000	2,233,000
Total farm production expenses	57,339,000	59,042,000
Net cash farm income	-12,865,000	-13,632,000
Per farm average	(\$)	(\$)
Market value of products sold	30,787	30,635
Government payments ^c	9,955	9,844
Farm-related income ^c	7,718	7,699
Total farm production expenses	43,604	43,767
Net cash farm income	-9,784	-10,105



Share of Sales by Type (%)

Crops	19
Livestock, poultry, and products	81

Land in Farms by Use (%) $^{\rm b}$

Cropland	26
Pastureland	59
Woodland	12
Other	3

Land Use Practices (% of farms)

No till	4
Reduced till	5
Intensive till	7
Cover crop	4

Farms by Value of Sales

	Number	Percent ^b
Less than \$2,500	528	40
\$2,500 to \$4,999	198	15
\$5,000 to \$9,999	202	15
\$10,000 to \$24,999	177	13
\$25,000 to \$49,999	87	7
\$50,000 to \$99,999	55	4
\$100,000 or more	68	5
Total	1,315	100

Farms by Size

	Number	Percent ^b
1 to 9 acres	91	7
10 to 49 acres	431	33
50 to 179 acres	511	39
180 to 499 acres	189	14
500 to 999 acres	42	3
1,000 + acres	51	4
Total	1,315	100



United States Department of Agriculture National Agricultural Statistics Service

www.nass.usda.gov/AgCensus

Scensusor Race/Ethnicity/Gender Profile

Market Value of Agricultural Products Sold

	Sales (\$1,000)	No. of Farms
Total	40,486	1,315
Crops	7,670	371
Grains, oilseeds, dry beans, dry peas	(D)	36
Торассо	-	-
Cotton and cottonseed	-	-
Vegetables, melons, potatoes, sweet potatoes	(D)	26
Fruits, tree nuts, berries	224	35
Nursery, greenhouse, floriculture, sod	3,850	16
Cultivated Christmas trees, short rotation		
woody crops	(D)	1
Other crops and hay	1,882	291
Livestock, poultry, and products	32,816	866
Poultry and eggs	201	156
Cattle and calves	27,461	629
Milk from cows	1,177	3
Hogs and pigs	(D)	41
Sheep, goats, wool, mohair, milk	738	142
Horses, ponies, mules, burros, donkeys	1,694	92
Aquaculture	(D)	1
Other animals and animal products	(D)	46

Total Producers d	2,343
Sex Male Female	1,389 954
Age <35 35 – 64 65 and older	257 1,207 879
Primary occupation Farming Other	740 1,603
Days worked off farm None 1 to 199 200 +	758 441 1,144
Other characteristics Hispanic/Latino/Spanish With military service New and beginning farmers	27 183 772
Average age (years)	57.1

Top Crops in Acres ^e		Percent of farms	that:			
Forage (hay/haylage), all Wheat for grain, all Soybeans for beans Sod	35,172 (D) 1,810 570	Have internet access	82	Owned & Rented Lat	n d in Far i farms acres	ms 1,274 152,458
Pecans, all	414	Farm organically	-	Rented or leased land in farms	farms acres	305 93,413
Livestock Inventory (Dec 31, 2022) Broilers and other	(=)	Sell directly to consumers	6	Tenure Full Owners	forme	1 010
meat-type chickens Cattle and calves Goats Hogs and pigs	(D) 45,392 2,086 457	Hire farm labor	15	Part Owners	farms acres farms	1,010 100,705 264
Horses and ponies Layers Pullets Sheep and lambs Turkeys	1,850 5,132 707 3,917 33	Are family farms	97	Tenants	acres farms acres	135,811 41 9,355

See <u>2022 Census of Agriculture</u>, U.S. Summary and State Data, for complete footnotes, explanations, definitions, commodity descriptions, and methodology.

^a This race alone or in combination with other races. ^b May not add to 100% due to rounding. ^c Average per farm receiving. ^d Data collected for a maximum of four producers per farm. ^e Crop commodity names may be shortened; see full names at <u>www.nass.usda.gov/go/cropnames.pdf</u>. ^f Position below the line does not indicate rank. (D) Withheld to avoid disclosing data for individual operations. (NA) Not available. (Z) Less than half of the unit shown. (-) Represents zero.



Data not available at this geographic level for farms with Hispanic, Latino, or Spanish Producers.

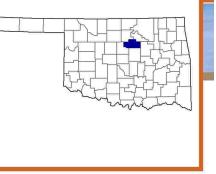
SCENSUS of Race/Ethnicity/Gender Profile



Payne County, Oklahoma Farms with Female Producers

Total and Per Farm Overview, 2022

_	Farms with Female Producers	All Farms
Number of farms	952	1,349
Land in farms (acres)	164,292	256,381
Average size of farm (acres)	173	190
Total	(\$)	(\$)
Market value of products sold	24,316,000	41,327,000
Government payments	1,317,000	1,851,000
Farm-related income	1,835,000	2,233,000
Total farm production expenses	38,152,000	59,042,000
Net cash farm income	-10,683,000	-13,632,000
Per farm average	(\$)	(\$)
Market value of products sold	25,542	30,635
Government payments ^c	10,795	9,844
Farm-related income °	8,953	7,699
Total farm production expenses	40,076	43,767
Net cash farm income	-11,222	-10,105



Share of Sales by Type (%)

Crops	14
Livestock, poultry, and products	86

Land in Farms by Use (%) $^{\rm b}$

Cropland	23
Pastureland	62
Woodland	12
Other	3

Land Use Practices (% of farms)

No till	5
Reduced till	5
Intensive till	7
Cover crop	5

Farms by Value of Sale	es		Farms by Size		
	Number	Percent ^b		Number	Percent ^b
Less than \$2,500	393	41	1 to 9 acres	73	8
\$2,500 to \$4,999	140	15	10 to 49 acres	354	37
\$5,000 to \$9,999	159	17	50 to 179 acres	346	36
\$10,000 to \$24,999	131	14	180 to 499 acres	127	13
\$25,000 to \$49,999	54	6	500 to 999 acres	21	2
\$50,000 to \$99,999	34	4	1,000 + acres	31	3
\$100,000 or more	41	4			
Total	952	100	Total	952	100



United States Department of Agriculture National Agricultural Statistics Service

www.nass.usda.gov/AgCensus

Market Value of Agricultural Products Sold

	Sales (\$1,000)	No. of Farms
Total	24,316	952
Crops	3,504	244
Grains, oilseeds, dry beans, dry peas	730	16
Tobacco	-	-
Cotton and cottonseed	-	-
Vegetables, melons, potatoes, sweet potatoes	263	25
Fruits, tree nuts, berries	(D)	33
Nursery, greenhouse, floriculture, sod	1,140	9
Cultivated Christmas trees, short rotation		
woody crops	(D)	1
Other crops and hay	1,158	183
Livestock, poultry, and products	20,812	639
Poultry and eggs	(D)	119
Cattle and calves	18,177	448
Milk from cows	(D)	2
Hogs and pigs	42	34
Sheep, goats, wool, mohair, milk	696	129
Horses, ponies, mules, burros, donkeys	1,136	79
Aquaculture	(D)	1
Other animals and animal products	38	39

Total Producers ^d	1,014
Age <35 35 – 64 65 and older	113 537 364
Race American Indian/Alaska Native Asian Black/African American Native Hawaiian/Pacific Islander White More than one race	46 5 8 - 928 27
Primary occupation Farming Other	293 721
Days worked off farm None 1 to 199 200 +	355 210 449
Other characteristics Hispanic/Latino/Spanish With military service New and beginning farmers	18 15 357
Average age (years)	56.5

Top Crops in Acres ^e		Percent of farms	that:			
Forage (hay/haylage), all Wheat for grain, all Soybeans for beans Sorghum for silage/greenchop	20,639 2,539 1,259 (D)	Have internet access	84	Owned & Rented La	nd in Fari farms acres	ms 923 100,802
Pecans, all	(D)	Farm organically	-	Rented or leased land in farms	farms acres	206 63,490
Livestock Inventory (Dec 31, 2022) Broilers and other meat-type chickens Cattle and calves Goats Hogs and pigs Horses and ponies Layers	353 30,858 2,329 156 1,587 4,338	Sell directly to consumers Hire farm labor	7 15	Tenure Full Owners Part Owners	farms acres farms acres	746 61,510 177 96,525
Pullets Sheep and lambs Turkeys	699 3,670 27	Are family farms	98	Tenants	farms acres	29 6,257

See <u>2022 Census of Agriculture</u>, U.S. Summary and State Data, for complete footnotes, explanations, definitions, commodity descriptions, and methodology.

^a This race alone or in combination with other races. ^b May not add to 100% due to rounding. ^c Average per farm receiving. ^d Data collected for a maximum of four producers per farm. ^e Crop commodity names may be shortened; see full names at <u>www.nass.usda.gov/go/cropnames.pdf</u>. ^f Position below the line does not indicate rank. (D) Withheld to avoid disclosing data for individual operations. (NA) Not available. (Z) Less than half of the unit shown. (-) Represents zero.