

Data not available at this geographic level for farms with American Indian or Alaska Native Producers. ^a This race alone or in combination with other races.



Data not available at this geographic level for farms with Asian Producers.


^a This race alone or in combination with other races.



Arapahoe County, Colorado Farms with Black or African American Producers^a


Data not available at this geographic level for farms with Black or African American Producers.

^a This race alone or in combination with other races.



Data not available at this geographic level for farms with Native Hawaiian or Other Pacific Islander Producers.

^a This race alone or in combination with other races.



Data not available at this geographic level for farms with White Producers.

^a This race alone or in combination with other races.

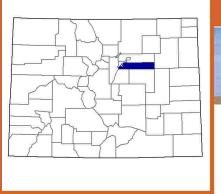
ECENSUS OF Race/Ethnicity/Gender Profile



Arapahoe County, Colorado Farms with Hispanic, Latino, or Spanish Producers

Total and Per Farm Overview, 2022

	Farms with Hispanic/Latino/Spanish Producers	All Farms
Number of farms	61	607
Land in farms (acres)	34,165	269,428
Average size of farm (acres)	560	444
Total	(\$)	(\$)
Market value of products sold	766,000	11,346,000
Government payments	(D)	1,772,000
Farm-related income	239,000	4,070,000
Total farm production expenses	1,472,000	23,351,000
Net cash farm income	(D)	-6,162,000
Per farm average	(\$)	(\$)
Market value of products sold	12,556	18,693
Government payments °	(D)	19,054
Farm-related income ^c	15,928	24,816
Total farm production expenses	24,136	38,469
Net cash farm income	(D)	-10,152



Share of Sales by Type (%)

Crops	75
Livestock, poultry, and products	25

Land in Farms by Use (%) b

Cropland	(D)
Pastureland	(D)
Woodland	(Z)
Other	(D)

Land Use Practices (% of farms)

No till	8
Reduced till	3
Reduced IIII	3
Intensive till	11
Cover crop	2
Octor Grop	_

Farms by Value of Sales	S		Farms by Size		
	Number	Percent ^b		Number	Percent ^b
Less than \$2,500	30	49	1 to 9 acres	2	3
\$2,500 to \$4,999	11	18	10 to 49 acres	44	72
\$5,000 to \$9,999	11	18	50 to 179 acres	10	16
\$10,000 to \$24,999	6	10	180 to 499 acres	3	5
\$25,000 to \$49,999	-	-	500 to 999 acres	-	-
\$50,000 to \$99,999	1	2	1,000 + acres	2	3
\$100,000 or more	2	3			
Total	61	100	Total	61	100

SCENSUS OF Race/Ethnicity/Gender Profile

Sales (\$1.000) Farms Sales (\$1.000) Farms Sex	Market Value of Agricultural Products Solo	ı		Total Producers d		85
Total	Ü	Sales				
Male 52	Total			Sex		
Crops 574 13 Female 33 Grains, oilseeds, dry beans, dry peas (D) 4 Age Cotton and cottonseed -	Total	766	61			52
Age						33
Tobacco	-	=	13			
Tobacco	Grains, oilseeds, dry beans, dry peas	(D)	4	Age		
Segetables, melons, potatoes, sweet potatoes	Tobacco	-	-			
Race	Cotton and cottonseed	-	-			
Pruits, tree nuts, berries	Vegetables, melons, potatoes, sweet potatoes	77	8	65 and older		13
Nursery, greenhouse, floriculture, sod Cultivated Christmas trees, short rotation woody crops Other crops and hay (D) 3 Nutive Hawaiian/Pacific Islander White Norman Alaska Native Asian Slack/African American Slack/African American Native Hawaiian/Pacific Islander White Norman Alaska Native Asian Slack/African American Native Hawaiian/Pacific Islander White Norman Alaska Native Asian Slack/African American Native Hawaiian/Pacific Islander White Norman Alaska Native Asian Slack/African American Native Hawaiian/Pacific Islander White Norman Alaska Native Asian Slack/African American Native Hawaiian/Pacific Islander White Norman Alaska Native Asian Slack/African American Native Hawaiian/Pacific Islander White Norman Islander Norman Alaska Native Asian Slack/African American Native Hawaiian/Pacific Islander White Norman Islander Norman Islander Submite Other than one race Primary occupation Farming Cuther Other Other Other Other one have off farm None None 19 Non		(D)	1			
Cultivated Christmas trees, short rotation woody crops Whody crops and hay (D) 3		-	_			
Colter crops and hay	* *				Native	-
Dite crops and hay		_	_			-
White State Stat	• •	(D)				-
Display Composition Comp	Outer Grops and hay	(D)	3		ısıander	-
Poultry and eggs 37 18 Cattle and calves 133 21 Frimary occupation Farming 24 Other 61	Liventeele manifeme and	400				85
Cattle and calves Allik from cows Alli		-		More than one race		-
Allik from cows Hogs and pigs Sheep, goats, wool, mohair, milk Horses, ponies, mules, burros, donkeys Aquaculture Other animals and animal products Percent of farms that: Proso millet Forage (hay/haylage), all Weat for grain, all Vegetables harvested, all Sweet com Proilers and other meat-type chickens Cattle and calves Cattle and calves Cattle and calves Average age (years) Sell directly to consumers Cattle and calves Cattle and calves Average age (years) Sell directly to consumers Tenure Full Owners Farm acres Other Average age (years) Sell directly to consumers Average age (years) Sell directly to consumers Tenure Full Owners Farms 57 Acres (D) Farms Full Owners Farms 4 Acres (D) Fart Owners Farms 4 Acres (D) Tenunts Farms 4 Acres (D) Tenunts Farms 4 Acres (D) Tenunts		-		Primary ecoupation		
Milk from cows Hogs and pigs Sheep, goats, wool, mohair, milk Horses, ponies, mules, burros, donkeys Aquaculture Other animals and animal products Top Crops in Acres o Proso millet Forage (hay/haylage), all Wegetables harvested, all Sweet corn Parm organically Sweet corn Prosi Broilers and other meat-type chickens Cattle and calves Goats Hogs and pigs Horses and ponies Layers Pullets Hogs and lambs Turkeys Other Days worked off farm None 19 1 to 199 26 Other characteristics With military service New and beginning farmers 45 Average age (years) Sell directly to consumers Tenure Farm labor	Cattle and calves	133	21			24
Hogs and pigs 2	Milk from cows	-	-			
Horses, ponies, mules, burros, donkeys Aquaculture Other animals and animal products Top Crops in Acres Proso millet Forage (hay/haylage), all Wegetables harvested, all Sweet corn Part Livestock Inventory (Dec 31, 2022) Broilers and other meat-type chickens Cattle and calves Goats Hogs and pigs Hogs and pigs Hogs and pigs Hogs and ponies Layers Pullets (D) Are family farms Proso millet Other characteristics With military service New and beginning farmers Average age (years) Average age (years) Sell directly to consumers Tenure Farm organically Tenure Full Owners Farms 10 Tenure Full Owners Farms 17 Farms 18 None 19 10 10 19 10 19 10 19 10 19 10 19 10 19 10 19 10 19 10 19 10 19 20 Cher characteristics With military service New and beginning farmers 4 Average age (years) Cowned & Rented Land in Farms 6 Owned & Rented or leased land farms acres (D) Tenure Farm labor Tenure Full Owners Full Owners Farms 4 Acres (D) Part Owners Farms 4 Acres (D) Tenants Farms 4 Tenure Full Owners Farms 4 Acres (D) Tenants Farms 4 Tenure Full Owners Farms 4 Acres (D) Tenants	Hogs and pigs	2	4	Striet		01
Horses, ponies, mules, burros, donkeys Aquaculture Other animals and animal products Top Crops in Acres Proso millet Forage (hay/haylage), all Wegetables harvested, all Sweet corn Part Livestock Inventory (Dec 31, 2022) Broilers and other meat-type chickens Cattle and calves Goats Hogs and pigs Hogs and pigs Hogs and pigs Hogs and ponies Layers Pullets (D) Are family farms Proso millet Other characteristics With military service New and beginning farmers Average age (years) Average age (years) Sell directly to consumers Tenure Farm organically Tenure Full Owners Farms 10 Tenure Full Owners Farms 17 Farms 18 None 19 10 10 19 10 19 10 19 10 19 10 19 10 19 10 19 10 19 10 19 10 19 20 Cher characteristics With military service New and beginning farmers 4 Average age (years) Cowned & Rented Land in Farms 6 Owned & Rented or leased land farms acres (D) Tenure Farm labor Tenure Full Owners Full Owners Farms 4 Acres (D) Part Owners Farms 4 Acres (D) Tenants Farms 4 Tenure Full Owners Farms 4 Acres (D) Tenants Farms 4 Tenure Full Owners Farms 4 Acres (D) Tenants	Sheep, goats, wool, mohair, milk	6	4	Davs worked off farm		
Aquaculture Other animals and animal products Top Crops in Acres Proso millet Forage (hay/haylage), all Wheat for grain, all Sweet corn Livestock Inventory (Dec 31, 2022) Broilers and other meat-type chickens Cattle and calves Goats Hogs and pigs Hogs and pigs Hogs and ponies Horses and ponies Layers Pullets (D) Are family farms 1 to 199 200 + 40 Other characteristics With military service New and beginning farmers 45 Average age (years) 52.8 Owned & Rented Land in Farms Owned land in farms farms acres (D) Rented or leased land farms 4 in farms acres (D) Tenure Full Owners farms 57 acres (D) Are family farms 1 to 199 200 + 40 Other characteristics With military service New and beginning farmers 45 Average age (years) 52.8 Owned & Rented Land in Farms 61 acres (D) Rented or leased land farms 4 in farms acres (D) Tenure Full Owners farms 57 acres (D) Part Owners farms 4 acres (D) Tenants Farms 4 acres (D) Tenants	• •	_	_			19
Other animals and animal products 13 6 Other characteristics With military service	· · · · · · · · · · · · · · · · · · ·	_	_	1 to 199		26
Top Crops in Acres o Proso millet Forage (hay/haylage), all Wheat for grain, all Sweet corn Proso millet Forage (hay/haylage), all Wegatables harvested, all Sweet corn Proso millet Forage (hay/haylage), all Wegatables harvested, all Sweet corn Proso millet Forage (hay/haylage), all Wheat for grain, all Sweet corn Proso millet Forage (hay/haylage), all Who access Proso millet Forage (hay/haylage), all With military service New and beginning farmers Average age (years) Solute and in Farms Owned & Rented Land in Farms 61 acres (D) Rented or leased land farms acres (D) Rented or leased land farms acres (D) Tenure Full Owners Full Owners Farms Foracres (D) Part Owners Farms A acres (D) Tenants Farms A acres (D)	·	13	6	200 +		40
Proso millet Proso millet Forage (hay/haylage), all Wegatalor for grain, all Vegetables harvested, all Sweet corn Proilers and other meat-type chickens Cattle and calves Goats Horses and ponies Horses and ponies Luyers Proso millet (D) Have internet access Proso millet (D) Farm organically Proso millet (D) Sell directly to consumers Proson millet (D) Sell directly to consumers Proso millet (D) Sell directly to consumers Proson directly for acces (D) Proson directly forms Proson directly f	Other animals and animal products	10	0			
Proso millet Proso age (years) Downed & Rented Land in Farms 61 Parms 61 Parms 61 Parms 61 Proso directly to consumers 61 Powned all in farms 61 Parms 61 Parms 61 Parms 61 Proso directly to consumers 61 Parms 61 Pa						4
Proso millet Forage (hay/haylage), all Wheat for grain, all Vegetables harvested, all Sweet corn Livestock Inventory (Dec 31, 2022) Broilers and other meat-type chickens Cattle and calves Goats Hogs and pigs Horses and ponies Layers Proso millet (D) Have internet access Farm organically Sell directly to consumers Sell directly to consumers Tenure Farm labor Tenure Full Owners Farms 10 Average age (years) Average age (years) Solve Rented Land in Farms 61 acres (D) Rented or leased land farms acres (D) Tenure Full Owners Full Owners Full Owners Full Owners Farms 10 Part Owners Farms 17 Farms 18 Farms 19 Farms 19 Average age (years) Farms 19 Part Owners Farms 19 Farms 19 Farms 19 Farms 19 Farms 19 Full Owners 19 Farms 19 Fa	Tan Onesa in Assas	Darsont of form	a that:		ore	
Forage (hay/haylage), all (D) Wheat for grain, all 280 Vegetables harvested, all Sweet corn 2 Livestock Inventory (Dec 31, 2022) Broilers and other meat-type chickens Cattle and calves Goats Hogs and pigs Horses and ponies Hogs and ponies Hogs and pigs Hogs and ponies At Layers Hogs and lambs Cheep and lambs (D) Turkeys Have internet access 90 Farm organically Team organica	Top Crops in Acres *	Percent of farm	s that:	New and beginning fairing	leis	40
Forage (hay/haylage), all Wheat for grain, all 280 Vegetables harvested, all 9 Sweet corn 2 2 Farm organically - Owned & Rented Land in Farms 61 acres (D) Livestock Inventory (Dec 31, 2022) Broilers and other meat-type chickens - Cattle and calves 316 Goats Hogs and pigs 8 Horses and ponies Layers Pullets (D) Sheep and lambs Turkeys - Tenure 9	Proso millet (D)			Average age (years)		52.8
Vegetables harvested, all 9 Sweet corn 2 Farm organically Curestock Inventory (Dec 31, 2022) Broilers and other meat-type chickens		Have internet	90			
Sweet corn 2 Farm organically Cultivestock Inventory (Dec 31, 2022) Broilers and other meat-type chickens Cattle and calves Goats Hogs and pigs Horses and ponies Layers Pullets Pullets Cultives Cultives Consumers Are family farms Cultives Cultives Cattle and calves Cultives Consumers Are family farms Cultives Cultives Consumers Are family farms Cultives Consumers Cultives Consumers Are family farms Cultives Consumers Cultives Consumers Cultives Consumers Cultives Consumers Cultives Consumers Cultives Consumers Cultives Consumers Cultives Consumers Co	Wheat for grain, all 280	access	30	Occurs d O Double d Local		_
Livestock Inventory (Dec 31, 2022) Broilers and other meat-type chickens Cattle and calves Goats Hogs and pigs Horses and ponies Layers Pullets Pullets (D) Farm organically Sell directly to consumers Sell directly to consumers Tenure Sell directly to consumers Tenure Full Owners Farm organically Rented or leased land farms acres (D) Tenure Full Owners Full Owners Full Owners Farm acres (D) Part Owners Farms 4 Farms 61 Owned land in farms farms 61 Farms	,			Owned & Rented Lar	nd in Farm	S
Livestock Inventory (Dec 31, 2022) Broilers and other meat-type chickens Cattle and calves Goats Hogs and pigs Horses and ponies Layers Pullets CD Are family farms Organically Tenure Rented or leased land farms acres (D) Rented or leased land in farms acres (D) Tenure Full Owners Full Owners Full Owners Farms F	Sweet corn 2			1	_	
Livestock Inventory (Dec 31, 2022) Broilers and other meat-type chickens Cattle and calves Goats Hogs and pigs Horses and ponies Layers Pullets Character (D) Sell directly to consumers Sell directly to consumers Tenure Tenure Full Owners Full Owners Full Owners Farms Farm			_	Owned land in farms		
Broilers and other meat-type chickens Cattle and calves Goats Hogs and pigs Horses and ponies Layers Pullets Sell directly to consumers Sell directly to consumers Are family farms Mare family farms Sell directly to consumers Tenure Tenure Full Owners Full Owners Farms Far		organically	_		acres	(D)
Broilers and other meat-type chickens Cattle and calves Goats Hogs and pigs Horses and ponies Layers Pullets Sell directly to consumers Sell directly to consumers Are family farms Mare family farms Sell directly to consumers Tenure Tenure Full Owners Full Owners Farms Far	Livestock Inventory (Dec 21, 2022)			Rented or leased land	farms	4
Broilers and other meat-type chickens Cattle and calves Goats Hogs and pigs Horses and ponies Layers Pullets Sheep and lambs Turkeys Consumers Consumers Consumers Consumers Consumers Consumers Consumers Tenure Full Owners Full Owners Full Owners Farms 4 Are family farms Farms 4 Tenure Full Owners Farms 57 acres (D) Part Owners Farms 4 CD) Tenants Farms 4 Tenants Farms 57 Tenants	Livestock inventory (Dec 31, 2022)	Sell directly to	•			
meat-type chickens Cattle and calves Goats Hire Hogs and pigs Horses and ponies Layers Pullets Sheep and lambs Turkeys Tenure Tenure Tenure Tenure Tenure Full Owners farms 57 acres (D) Are family farms 90 Part Owners farms 4 acres (D) Tenure	Broilers and other		3			(-)
Cattle and calves Goats Hire Hogs and pigs Horses and ponies Layers Pullets Sheep and lambs Turkeys Tenure Tenure Full Owners Farms 57 acres (D) Are family farms 90 Farm Owners Farms 4 Tenure Full Owners Farms 57 acres (D) Part Owners Farms 4 acres (D) Tenants		33.134.113.3				
Goats 38 Hogs and pigs 8 Horses and ponies 47 Layers 847 Pullets (D) Sheep and lambs (D) Turkeys - Introduction of the property of the propert				Tenure		
Hogs and pigs Horses and ponies Layers Pullets Sheep and lambs Turkeys Hogs and pigs 47 Are family farms Are family farms 40 Are family farms Turkeys Full Owners Farms 57 acres (D) Part Owners Farms 4 acres (D) Tenants Farms 57 acres (D) Tenants			40	10110110		
Horses and ponies Layers 847 Pullets (D) Sheep and lambs Turkeys - Are family farms 90 Are family farms 90 Tenants farms -		110	10	Full Owners	farms	57
Layers 847 Pullets (D) Sheep and lambs (D) Turkeys - Are family farms 90 Are family farms 90 Part Owners farms 4 acres (D) Tenants farms -		iaiii iaboi	. •			
Sheep and lambs Turkeys (D) farms Are ramily farms 90 Tenants Tenants Tenants Tenants						` /
Sheep and lambs Turkeys (D) farms 90 Tenants farms -			00	Part Owners	farms	4
Turkeys - Tenants farms -			90			(D)
	Turkeys -	iaiiiis	•			. ,
acres -				Tenants	farms	-
		I			acres	-

See 2022 Census of Agriculture, U.S. Summary and State Data, for complete footnotes, explanations, definitions, commodity descriptions, and methodology.

^a This race alone or in combination with other races. ^b May not add to 100% due to rounding. ^c Average per farm receiving. ^d Data collected for a maximum of four producers per farm. ^e Crop commodity names may be shortened; see full names at www.nass.usda.gov/go/cropnames.pdf. ^f Position below the line does not indicate rank. (D) Withheld to avoid disclosing data for individual operations. (NA) Not available. (Z) Less than half of the unit shown. (-) Represents zero.

RECENSUS OF Race/Ethnicity/Gender Profile





Total and Per Farm Overview, 2022

_	Farms with Female Producers	All Farms
Number of farms	457	607
Land in farms (acres)	147,184	269,428
Average size of farm (acres)	322	444
Total	(\$)	(\$)
Market value of products sold	7,243,000	11,346,000
Government payments	1,112,000	1,772,000
Farm-related income	2,434,000	4,070,000
Total farm production expenses	16,513,000	23,351,000
Net cash farm income	-5,723,000	-6,162,000
Per farm average	(\$)	(\$)
Market value of products sold	15,849	18,693
Government payments °	19,865	19,054
Farm-related income ^c	19,315	24,816
Total farm production expenses	36,133	38,469
Net cash farm income	-12,524	-10,152



Share of Sales by Type (%)

Crops	42
Livestock, poultry, and products	58

Land in Farms by Use (%) b

Cropland	46
Pastureland	51
Woodland	(D)
Other	(D)

Land Use Practices (% of farms)

No till	11
Deduced till	0
Reduced till	6
Intensive till	8
Interisive till	U
Cover crop	3
00101 010p	·

Farms	by	Value	of	Sales	

•			,		
	Number	Percent ^b		Number	Percent ^b
Less than \$2,500	296	65	1 to 9 acres	28	6
\$2,500 to \$4,999	46	10	10 to 49 acres	283	62
\$5,000 to \$9,999	49	11	50 to 179 acres	79	17
\$10,000 to \$24,999	31	7	180 to 499 acres	28	6
\$25,000 to \$49,999	17	4	500 to 999 acres	17	4
\$50,000 to \$99,999	7	2	1,000 + acres	22	5
\$100,000 or more	11	2			
Total	457	100	Total	457	100

Farms by Size



ECENSUS OF Race/Ethnicity/Gender Profile

Market Value of Agricultural Products Sold				
	Sales (\$1,000)	No. of Farms		
Total	7,243	457		
Crops	3,048	57		
Grains, oilseeds, dry beans, dry peas	1,106	12		
Tobacco	-	-		
Cotton and cottonseed	-	-		
Vegetables, melons, potatoes, sweet potatoes	(D)	11		
Fruits, tree nuts, berries	7	5		
Nursery, greenhouse, floriculture, sod	(D)	14		
Cultivated Christmas trees, short rotation woody crops	_	_		
Other crops and hay	424	20		
Livestock, poultry, and products	4,195	245		
Poultry and eggs	102	87		
Cattle and calves	3,494	129		
Milk from cows	-	-		
Hogs and pigs	(D)	38		
Sheep, goats, wool, mohair, milk	71	51		
Horses, ponies, mules, burros, donkeys	233	21		
Aquaculture	(D)	1		
Other animals and animal products	250	19		

Total Producers d	488
Age <35 35 – 64 65 and older	18 309 161
Race American Indian/Alaska Native Asian Black/African American Native Hawaiian/Pacific Islander White More than one race	6 3 5 - 474
Primary occupation Farming Other	148 340
Days worked off farm None 1 to 199 200 +	162 128 198
Other characteristics Hispanic/Latino/Spanish With military service New and beginning farmers	33 12 183
Average age (years)	57.6

Top Crops in Acres ^e		Percent of farm	s that:
Wheat for grain, all Forage (hay/haylage), all Sorghum for grain Proso millet Corn for grain	3,304 1,589 (D) (D) 290	Have internet access	91
	230	Farm organically	-
Livestock Inventory (Dec 31, 2022) Broilers and other meat-type chickens	662	Sell directly to consumers	11
Cattle and calves Goats Hogs and pigs Horses and ponies Layers	5,946 700 218 1,178 2,923	Hire farm labor	12
Pullets Sheep and lambs Turkeys	198 242 142	Are family farms	94

-					
Owned & Rented Lar	nd in Farr	ns			
Owned land in farms	farms acres	452 88,333			
Rented or leased land in farms	farms acres	55 58,851			
Tenure					
Full Owners	farms acres	402 (D)			
Part Owners	farms acres	50 75,553			
Tenants	farms acres	5 (D)			

See 2022 Census of Agriculture, U.S. Summary and State Data, for complete footnotes, explanations, definitions, commodity descriptions, and methodology.

^a This race alone or in combination with other races. ^b May not add to 100% due to rounding. ^c Average per farm receiving. ^d Data collected for a maximum of four producers per farm. ^e Crop commodity names may be shortened; see full names at www.nass.usda.gov/go/cropnames.pdf. ^f Position below the line does not indicate rank. (D) Withheld to avoid disclosing data for individual operations. (NA) Not available. (Z) Less than half of the unit shown. (-) Represents zero.