

March Crop Production

Agricultural Statistics Board Briefing

Patrick Boyle, Chief Crops Branch



Data Sources



Field Surveys	Objective Measurement Florida Citrus	827 Groves	February 17-25		
	Row Count Florida Citrus	73,872 Rows	February 26-27		

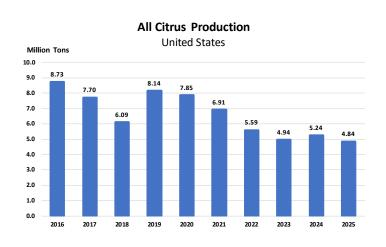
Utilization	Florida Citrus Administrative Committee	
Data	Quantity of Fruit Packed or Processed	

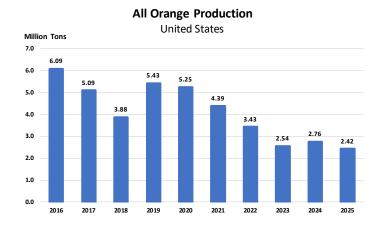


March 2025 Citrus Utilized Production



	Production
	(1,000 Tons)
All Oranges	2,421
% Change from Previous Estimate	↓ 1.3
% Change from Previous Season	↓ 12.2
Non-Valencia Oranges	1,793
% Change from Previous Estimate	↑ 0.2
% Change from Previous Season	↓ 3.7
Valencia Oranges	628
% Change from Previous Estimate	↓ 5.4
% Change from Previous Season	↓ 30.0
Grapefruit	299
% Change from Previous Estimate	↑ 1.4
% Change from Previous Season	↓ 13.1
Lemons	1,103
% Change from Previous Estimate	NC
% Change from Previous Season	↑ 7.9
Tangerines	1,017
% Change from Previous Estimate	NC
% Change from Previous Season	↓ 9.0







2024 Field CropsAcreage, Yield, and Production



	Planted	Harvest	ed	Yield		Unit	Production		Unit
	(1,000 Acres)	(1,000 Acres)		(Units per Acre)			(1,000 Units)		
Sugarcane	N/A		920		37.4	Ton	34	,381	Ton
% Change from Previous Estimate	N/A	\uparrow	0.1	\downarrow	0.3		\downarrow	0.3	
% Change from Previous Season	N/A	\downarrow	1.0	\uparrow	3.0		1	1.8	



Selected Upcoming Reports



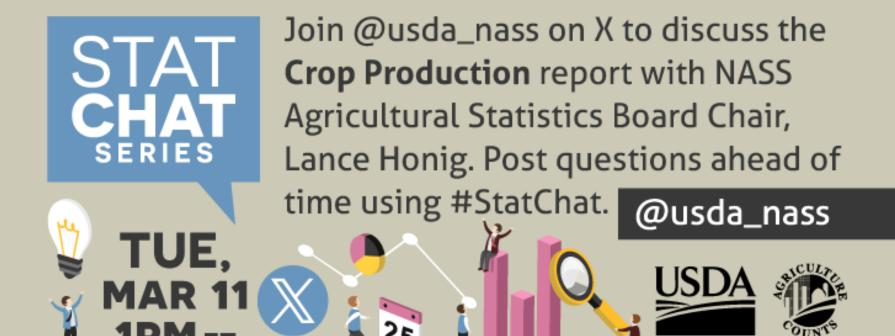
March 12	Price Reactions after USDA Crop Reports			
March 21	Cattle on Feed			
Widi Cii ZI	cattle on reed			
March 27	2022 Census of Agriculture - U.S. Virgin Islands			
maren 27	Hogs and Pigs			
	Agricultural Prices			
	Grain Stocks			
March 31	51 2111 C 50 5115			
	Prospective Plantings			
	Rice Stocks			
	Cotton System			
April 1	Fats & Oils			
	Grain Crushings			
	Grain Crusinings			
A	Cook Browns			
April 7	Crop Progress			
April 9	Crop Production Historical Track Records			
April 10	Crop Production			
· · · · · · · · · · · · · · · · · · ·	nttps://www.nass.usda.gov/Publications/index.php			

https://www.nass.usda.gov/Publications/index.php



#StatChat







All Reports Available At

www.nass.usda.gov

For Questions

(202) 720-2127

(800) 727-9540

nass@usda.gov